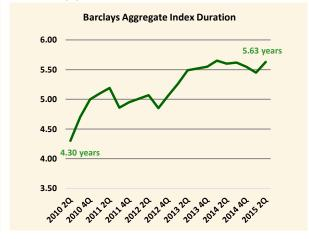
Market Facts and Figures from Q3 2015

In the US, all stocks were down, but large cap growth stocks held up better....

2015 3Q US Returns (Russell Indices)



Duration has been climbing in bond markets, indicating greater interest rate risk.



Best and Worst Markets

Developed Markets	
Top 3	2015 3Q
Denmark	-2.41%
Ireland	-3.16%
Italy	-4.36%

Bottom 3	2015 3Q
Singapore	-19.48%
Norway	-19.13%
Hong Kong	-16.16%

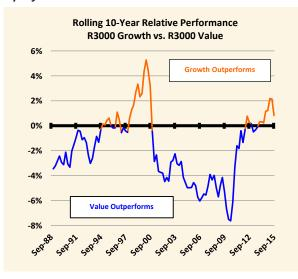
Emerging Markets Top 3 2015 3Q Hungary -3.30% Qatar -6.59% Czech Republic -6.62%

Bottom 3	2015 3Q
Greece	-35.79%
Brazil	-33.60%
Indonesia	-24.22%

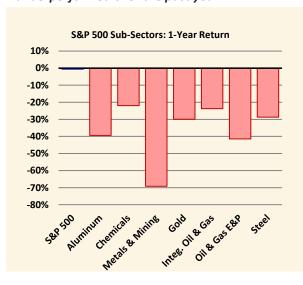
Frontier Markets	
Top 3	2015 3Q
Estonia	4.19%
Romania	-0.12%
Iordan	-0.47%

Bottom 3	2015 3Q
Kazakhstan	-36.85%
Argentina	-26.66%
Ukraine	-16.14%

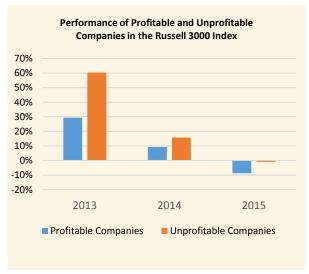
...continuing US growth stocks' run of strong performance relative to value stocks.



Commodity-related US stocks have greatly underperformed over the past year.



In the US, stocks of unprofitable companies have greatly outperformed since 2013.



Sources: Morningstar Advisor Workstation,