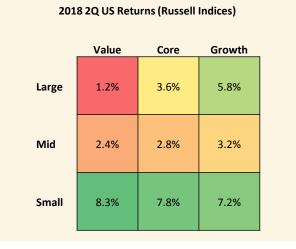
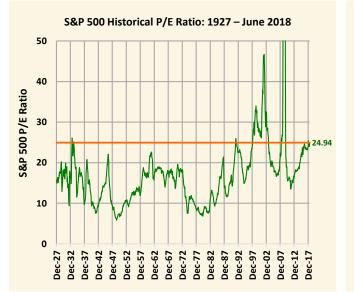
Market Facts and Figures from Q2 2018

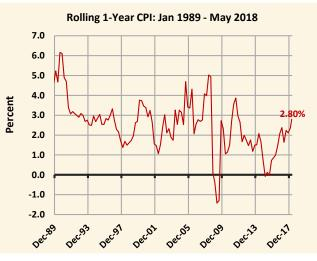
Small cap stocks led the way in the US in Q2, however large growth companies also did well.



The current P/E Ratio of the S&P 500 is about the highest it has been outside of a recession.



Consumer price inflation has been on the rise since bottoming in mid-2015.



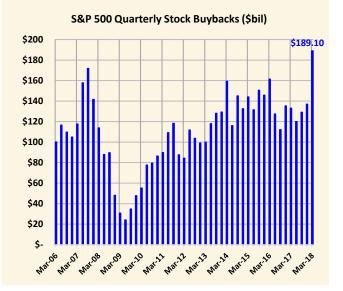
While US interest rates have begun to rise, they remain very low by historical standards.



Best and Worst Markets

Тор З	2018 2Q	Bottom 3	2018 2Q
Israel	10.88%	Italy	-7.34%
New Zealand	5.75%	Singapore	-7.50%
Australia	5.20%	Austria	-10.64%
Emerging Marke	ets		
Тор З	2018 2Q	Bottom 3	2018 2Q
Colombia	6.74%	Pakistan	-20.75%
Qatar	3.53%	Turkey	-25.91%
India	-0.60%	Brazil	-26.39%
Frontier Market	-		
Тор З	2018 2Q	Bottom 3	2018 2Q
Tunisia	6.90%	Morocco	-9.96%
Mauritius	1.80%	Vietnam	-17.22%
			-41.92%

Stock buybacks by companies in the S&P 500 reached a new quarterly peak in Q1 of 2018.



Sources: Morningstar Advisor Workstation, research.stlouisfed.org, www.multpl.com, eVestment.com, us.spindices.com

Alpha Investment Consulting Group, LLC