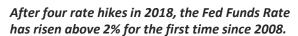
Market Facts and Figures from Q4 2018

US stocks suffered a double-digit decline in Q4. Value beat Growth and Large caps led Small caps.



2018 4Q US Returns (Russell Indices)

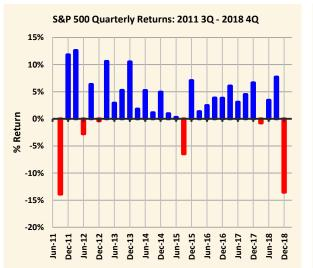




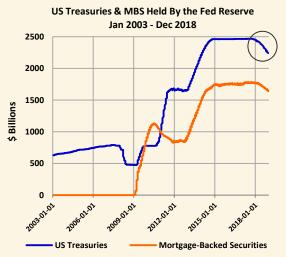
Best and Worst Markets

Developed Marke	ets		
Тор З	2018 4Q	Bottom 3	2018 4Q
Hong Kong	-4.53%	Norway	-18.13%
New Zealand	-6.56%	Belgium	-18.45%
Singapore	-6.72%	Austria	-20.72%
Emerging Market	S		
Тор 3	2018 4Q	Bottom 3	2018 4Q
Brazil	13.42%	Mexico	-18.78%
Indonesia	9.70%	Colombia	-18.95%
Qatar	8.51%	Pakistan	-22.37%
Frontier Markets			
Тор 3	2018 4Q	Bottom 3	2018 4Q
Jamaica	15.20%	Tunisia	-12.41%
Sri Lanka	6.83%	Romania	-15.28%
Lebanon	6.58%	Lithuania	-15.42%

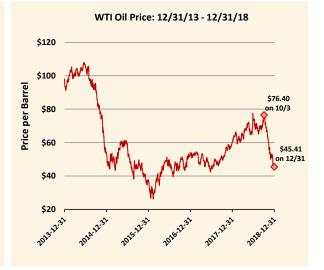
2018 Q4 marked the S&P 500's first double-digit quarterly loss in over 7 years.



With interest rates normalizing, the Fed has begun the process of shrinking its balance sheet.



The price of oil plunged roughly 40% during the fourth quarter.



Sources: Morningstar Advisor Workstation, research.stlouisfed.org, federalreserve.gov, eVestment.com

Alpha Investment Consulting Group, LLC