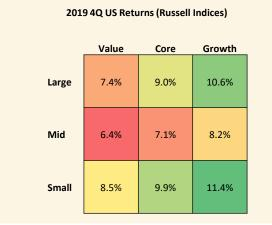
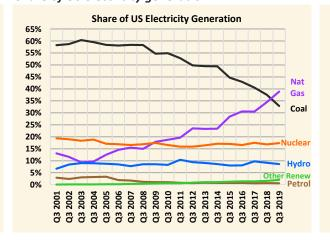
Market Facts and Figures from Q4 2019

In the US, Small Caps were the top performers in Q4, and Growth was in favor once again.



In 2019, Natural Gas surpassed Coal for the largest share of US electricity generation.

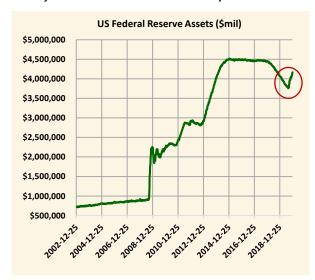


Best and Worst Markets

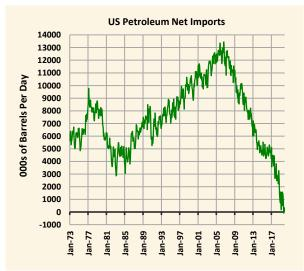
Developed Markets

Тор 3	2019 4Q	Bottom 3	2019 4Q
Ireland	18.50%	Australia	4.29%
New Zealand	17.43%	Finland	3.04%
Sweden	13.07%	Belgium	-1.12%
Emerging Marke	ts		
Тор 3	2019 4Q	Bottom 3	2019 4Q
Pakistan	26.54%	Thailand	-0.85%
Hungary	22.18%	UAE	-1.51%
Taiwan	17.94%	Chile	-8.83%
Frontier Markets	5		
Тор 3	2019 4Q	Bottom 3	2019 4Q
Kenya	22.26%	Botswana	-12.68%
Slovenia	21.92%	Bangladesh	-13.29%
Argentina	15.38%	Lebanon	-36.98%

The reduction of the Fed's balance sheet that began in early 2018 started to reverse in September



In September, the US was a net oil <u>exporter</u> for the first time since monthly tracking began in 1973.



Household debt payments as a share of disposable income are the lowest of the past 40 years.

